Fantastic Economy And Value Pallet Truck









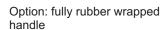




- Most standard and popular model with capacity 2500 3500kgs.
- Complete pump design with reliable leak-proof pump eliminating maintenance and extending the service time.
- 210 steering arc, and small turning radius.
- Fork Lowering speed is controllable, operated by hand control and foot pedal.
- Ergonomic rubber wrapped handle, which is comfortable and convenient to operate.
- Entry / exit roller, more freely travel.
- Equipped with over-load valve, with long service time.
- Option: 1) Nylon wheel, polyurethane wheel, rubber wheel, single fork roller or tandem fork rollers.
 - 2) Fork length: 800mm, 900mm, 1000mm.
 - 3) Foot pedal release.
 - 4) Pump color: black painting, silver painting, silver galvanized.









Entry roller for easy operation



Conform to EN ISO3691-5:2009 Based on Directive 2006/42/EC

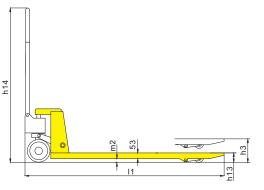
- 3 position hand control Raise, Lower, Neutral.
- 12 lubrication grease nipples on all movable parts for easy maintenance.
- Adjustable pump cap ensures a long service life.
- Ergonomic large rubber handle with three control lever.

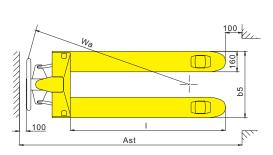


Adjustable pump cap



Adjustable straight tappet





(MM)

Remark: Special size for width and length can be made according to customer's requirement.

1KG=2.205LB 1INCH=25.40MM

Model	BF		
Capacity	Q(kg)	2500/3000	2500/3000
Lowered fork height	h ₁₃ (mm)	85	75
Steering wheel	mm	Ф 200	ф 180
Fork wheel single	mm	Φ 80 x93	ф 74х93
Fork wheel tandem	mm	Ф 80х70	ф 74x70
Max. lift height	<i>h</i> ₃(mm)	200	190
Total height	$h_{14}(mm)$	1224	1214
Overall length	$I_1(mm)$	1483/1533/1603	1483/1533/1603
Fork length	I (mm)	1100/1150/1220	1100/1150/1220
Width overall forks	$b_5(mm)$	520/550/685	520/550/685
Ground clearance, centre of wheelbase	m_2 (mm)	32	22
Aisle width for pallets 1000x1200 crossways	$A_{\rm st}$ (mm)	1733/1733/1803	1733/1733/1803
Aisle width for pallets 800x1200 lengthways	$A_{\rm st}$ (mm)	1883/1783/1803	1783/1783/1803
Turning radius	$W_{\rm a}({ m mm})$	1216/1266/1336	1216/1266/1336
Service weight	kg	65-80	65-80

06 07